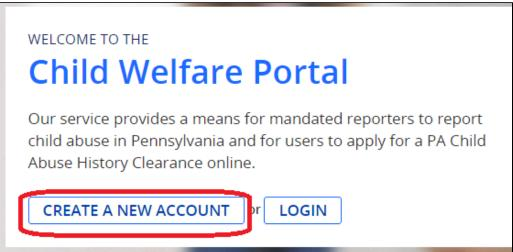
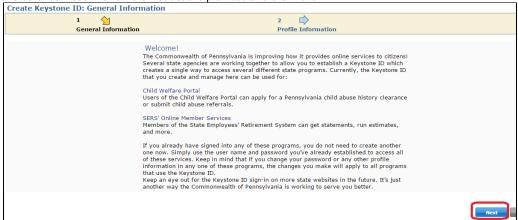
Pennsylvania Child Abuse History Clearance Instructions

The background check also includes a Pennsylvania Child Abuse History Clearance. This can be processed online electronically through the state. The following are step by step instructions for processing your clearance.

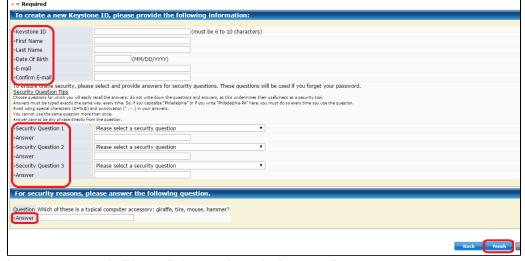
Please visit the website https://www.compass.state.pa.us/cwis/public/home, if you have an account you can login otherwise click "Create
a New Account".



2. You will need to create a "Keystone ID" (user ID) which will be used to access your account to obtain copies of the child abuse clearance and other services. Review the instructions provided and click next.



3. Enter your preferred Keystone ID, enter all of the fields with red asterisks and click "finish".



4. A temporary password will be emailed to you, please check your email.



5. Follow the instructions included with the email and copy the temporary password.

This e-mail is sent from an unmonitored account. Do not reply. If you have questions about your Keystone ID, please use the links provided below to find help desk information for the program you're interacting with.



Thank you for creating a Keystone ID with the Commonwealth of Pennsylvania. Your temporary password is:

Please note that the password provided is system generated and can be easily mis-typed. We suggest copying the password from the e-mail and pasting it into the password field. To do this:

- Highlight the password, right click and choose Copy.
 Click in the Password field, right click and choose Paste.

<u>Note</u>: If you choose to copy and paste your password, be careful that you **do not** copy an **extra space before or after the word**. If you copy and paste an extra space into the password field, the system registers it as another character rendering the password incorrect.

You can use this temporary password the first time you sign in. When you sign in for the first time, you will be required to create a personal password for future use.

6. Go back to the Child Welfare Portal https://www.compass.state.pa.us/cwis/public/home and click "Login".

WELCOME TO THE

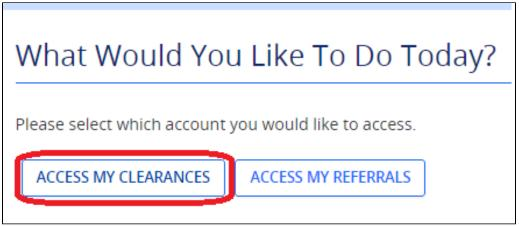
Child Welfare Portal

Our service provides a means for mandated reporters to report child abuse in Pennsylvania and for users to apply for a PA Child Abuse History Clearance online.

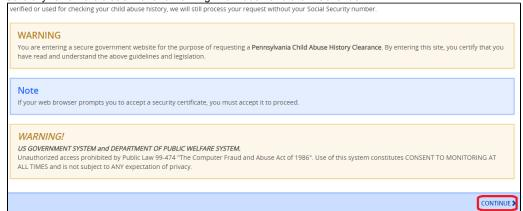
CREATE A NEW ACCOUNT



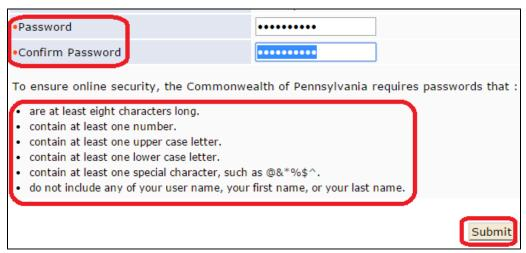
7. Click "Access My Clearances" to continue.



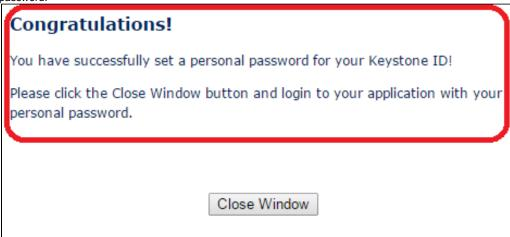
8. Carefully review the disclaimer and warning information and click "Continue".



10. You will be prompted to change your password to something else and follow the requirements and then click "Submit.



11. You will receive confirmation that your password has been changed, you will need to login to the application again with your new password.



12. After logging in again you need to accept the terms and conditions and click "Next".



13. Review the additional information and warnings and click "Continue".

WARNING

You are entering a secure government website for the purpose of requesting a Pennsylvania Child Abuse History Clearance. By entering this site, you certify that you have read and understand the above guidelines and legislation.

US Government System and Department OF Public Welfare System. Unauthorized access prohibited by Public Law 99-474 "The Computer Fraud and Abuse Act of 1986". Use of this system constitutes CONSENT TO MONITORING AT ALL TIMES and is not subject to ANY expectation of privacy.

Note

If your web browser prompts you to accept a security certificate, you must accept it to proceed.

CONTINUE >

14. Click "Create Clearance Application".



15. Read the instructions and pay particular attention to the "Information You Will Need" and click "Begin".

Information You Will Need

Before you start, you should have the following information readily available to help you complete your application:

- · Addresses where you have previously lived
- Names of all individuals with whom you have lived to include parents, guardians, siblings, spouses, etc.
- Any previous names you have used or have been known by
- Credit/Debit Card information for a \$10 application fee (or a payment code from the organization that is asking you to obtain a Pennsylvania Child Abuse History Clearance)

Additional Information

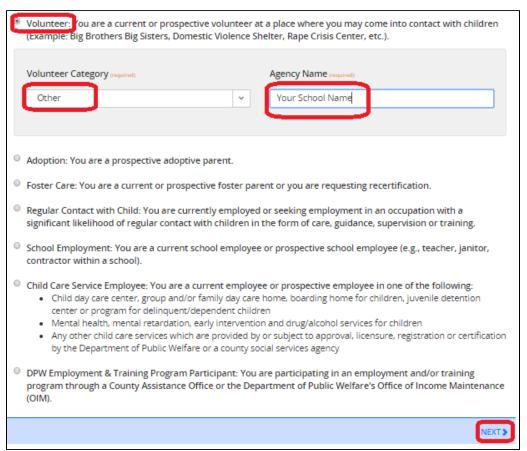
All of the information that you entered here is secure and confidential. For more information on the security and confidentiality of this website, please view the Commonwealth of Pennsylvania's Privacy Policy Additionally more information is provided in the Rights and Responsibilities.

If you have any questions about your application, please refer to the Frequently Asked Questions page. If you need further assistance, please contact the ChildLine and Abuse Registry's Child Abuse Clearance Unit at 1-877-371-5422.

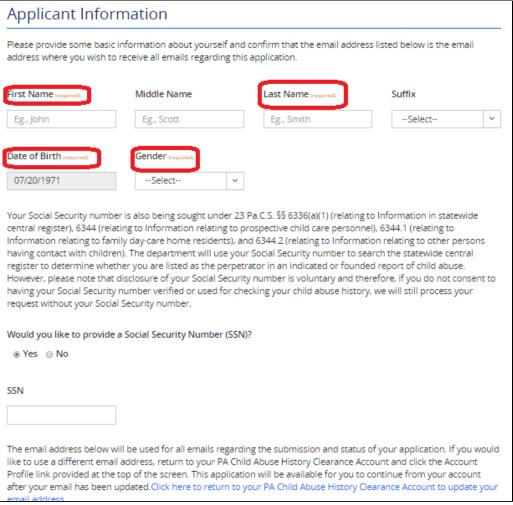
≮PREVIOUS



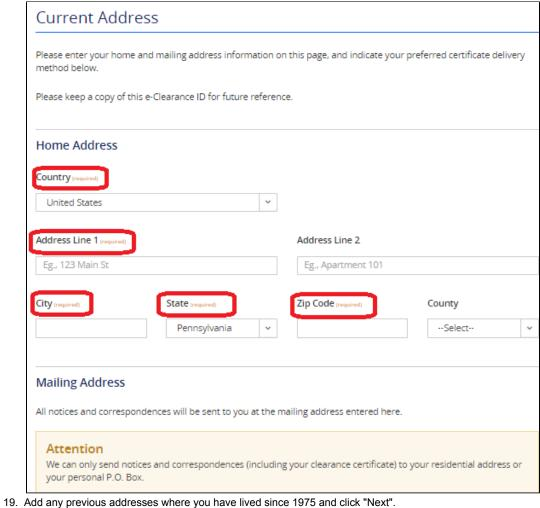
16. Select "Volunteer" for your purpose, for the category select other, enter your school name for the agency name and click "Next" to continue.

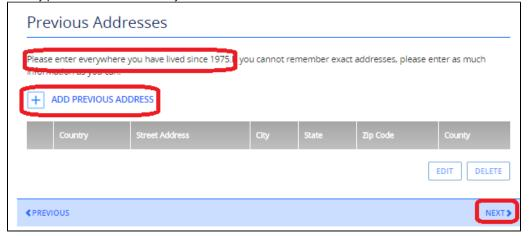


17. Enter all of the required and optional information about yourself and click "Next" to continue.



18. Enter your current address, you can also select to have a copy of the certificate mailed to your address, however an electronic copy is available through your account.

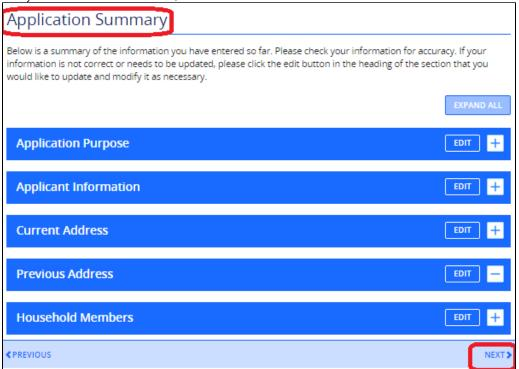




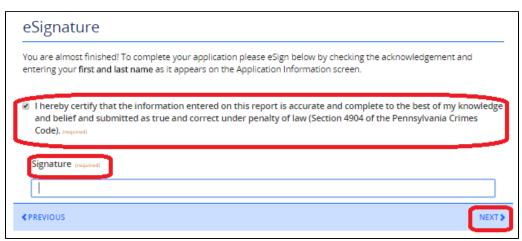
20. Add everyone with whom you have lived with since 1975 and click "Next" to continue.



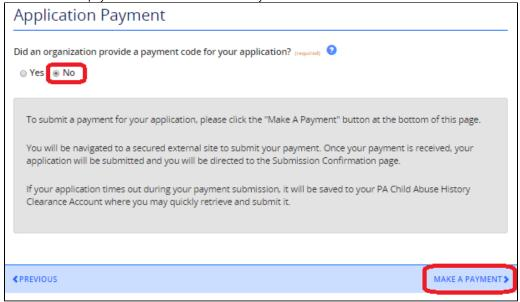
21. All of your information is summarized, review all of the information and click "Next" to continue.



22. Certify your information is correct, enter your signature and click "Next" to continue.



23. Select "No" to the payment code and click "Make A Payment" to continue.



24. The fee for the child abuse clearance is \$13.00 which can be paid by credit card. If you do not have a credit card you can purchase a gift card for use. Enter all of the information and click "Pay Now" at the bottom of the screen.

